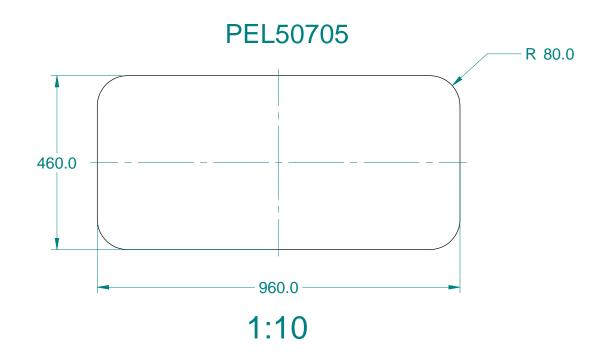


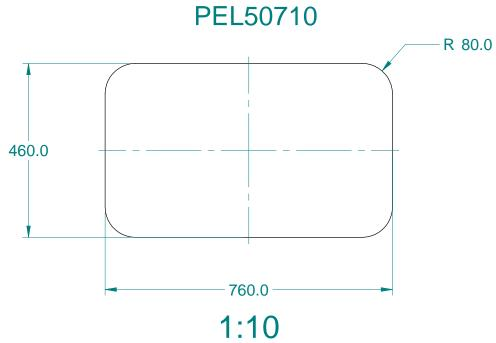
Mercer 2

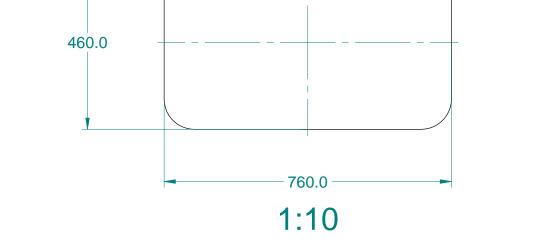
Notes:

- Drawing developed from a 3D CAD model.
 Consult model for dimension not shown.
 Remove all burrs and sharp edges.

Rev:	Description:	Date:	Ву:	Tolyforem -	Title: PEL RANGE BENCH CUTTING PROFILES		Product:		Drawn By:	SGJ
				iektorm 🛊					Drawn Date:	28 Sept 2016
					Tolerances: (Unless Stated)	Material:	Third Angle Projection Size:		Checked By:	-
				www.titustekform.com.au	$X. = \pm 2.0$	Size:	All Dimensions in mm [in]	A3	Checked Date:	-
				info@titustekform.com.au	$X.X = \pm 1.0$ $X.XX = \pm 0.5$	Finish:	Mass:	Rev: 00	Drawing No:	0000
					Angles = $\pm 1.0^{\circ}$	Form:	Sheet: 1 of 2	Status Draft 00	Diawing No.	0009

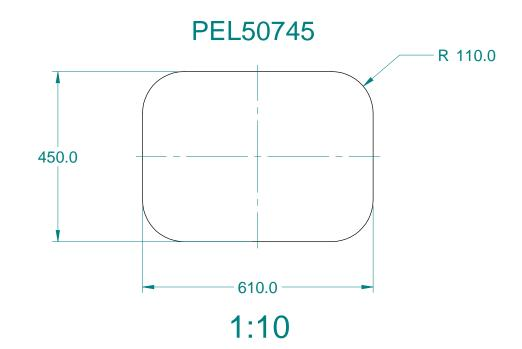


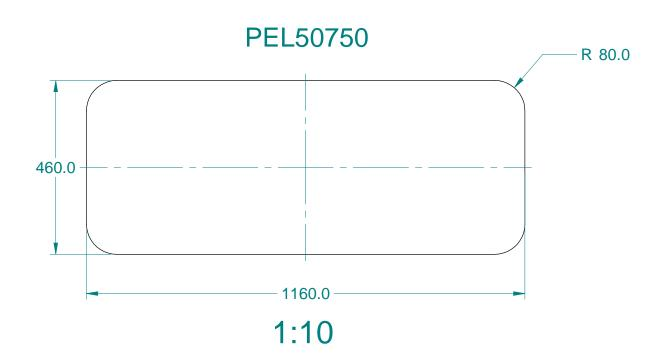




Notes:

- Drawing developed from a 3D CAD model.
 Consult model for dimension not shown.
 Remove all burrs and sharp edges.







Rev:	Description:	Date:	Ву:	IGKIUI-III 🖺 🗀	Title: PEL RANGE BENCH CUTTING PROFILES		Product:		Drawn By:	SGJ
									Drawn Date:	28 Sept 2016
					Tolerances: (Unless Stated)	Material:	Third Angle Projection	Size:	Checked By:	-
				www.titustekform.com.au	$X_{.} = \pm 2.0$	Size:	All Dimensions in mm [in]	A3	Checked Date:	-
				info@titustekform.com.au	$X.X = \pm 1.0$ $X.XX = \pm 0.5$	Finish:	Mass: Rev:	00	Drawing No:	0009
						Form:	Sheet: 2 of 2 Status	Draft 00	Drawing No.	0009